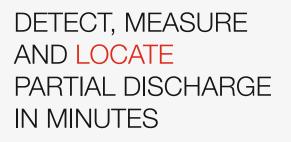
HVPD Kronos® Spot Tester











www.tauruspowertronics.com

HVPD Kronos[®] Spot Tester


DETECT, MEASURE AND LOCATE PARTIAL **DISCHARGE IN MINUTES**

This portable diagnostic test unit is designed for detecting PD in all types of in-service plants.

The spot tester is a six-channel, synchronous, battery-powered test unit with a rugged and compact design optimised for field portability.

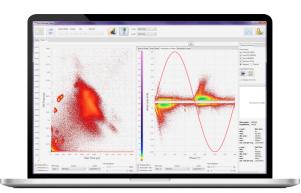
Quick and easy to set up, it detects the early stages of insulation deterioration, providing an early warning against MV and HV insulation faults, and supports condition-based maintenance schemes, reducing unplanned outages, downtime and maintenance costs.

Detects PD in the following assets:





HVPD Kronos[®] Ultimate Software



This software is driven through a PC/server for interpretation of your assets' electrical insulation condition by measuring and distinguishing PD sources.

It features a number of reporting and analysis functions including, automatic report generation and the ability to view PD trends and phase resolved PD patterns.

Cable Mapping Analysis



In addition to PD detection, the device can be used for on-line PD cable mapping to locate significant cable PD within 1% of the circuit's overall length.

MCSA Testing



To increase your ability in assessing a machine's rotor/ mechanical performance, the HVPD Kronos® Spot Tester has an add-on Motor Current Signature Analysis (MCSA) feature – non-intrusive, on-line test technique, used to assess the rotor condition of motors by analysing the frequency content of the current.

PD Dat Analog Sample (one cho Minimu Sample Input ch Input co Input filt Suitable

Data ca

Number per cycle Trace ler capture Trigger

Trigger Battery Battery Interface Mecha Dimens (width, Weight Enviro Operat range IP rating

Standa Scope

Softwa PD puls


recognit Signal p reductio

Data ca

Real-tim acquisiti Service Automa Laptop Operat Memor Screen Hard di

TECHNICAL SPECIFICATION

ta Capture and Proces	
jue bandwidth	50 MHz
e memory nannel)	2 MPt
um pulse rise time	10 ns
e rate	100 MS/s
hannels 	6x synchronous
onnection type	BNC
Iters (high pass)	50-60 Hz / 100 kHz / 200 kHz
e PD sensors	HVCC, HFCT, TEV, AA, SMART-TB3™, BTA
apture method	Synchronous acquisition on 6x channels
er of events captured :le	1000
ength in each data e	20 ms (50 Hz power cycle)
	Automatic, AC line supply, internal mains field detector, external input
frequency	25 - 500 Hz
life (in use)	8 hours
life (standby)	1 week
ce	USB to laptop
inical Specification	
sions height, depth)	235 x 473 x 419mm
	Main unit: < 10 kg
nmental	
ting temperature	-20°C - +55°C
g (transporting)	IP57
ard Scope of Supply	
	6x 10m coaxial cable (RG223), 2m IEC mains cord, 5m earth cable.
are	
se waveshape event ition to remove noise	Yes
processing/noise on	Pulses are separated automatically by the knowledge-based, pulse wave shape analysis software into the following four categories: cable PD, remote plant/ machine PD, local/ switchgear PD, noise
aptured/showed	PD peak level, cumulative PD activity and PD Count , 2D and 3D PRPD, plots. Chart, tables and trend view. Colour- based condition criticality rating, 2D and 3D projected events, multiple monitoring experiment configurations, regeneration of trend lines and reclassification of PD retrospectively
ne diagnostic tion	Yes
contract options	Yes
atic report	PDF report automatically generated
o Specification (minim	
ting system	64 Bit Windows OS
γ	8 GB RAM
resolution	1920 x 1080
lisk	200 GB







BENGALURU DELHI KOLKATA MUMBAI

 Innovative Technologies

 An ISO 9001 : 2015 Company

Sales & Service Off.: No. 648/54, KLE College 2nd Block, Rajajinagar, Bengaluru - 560 010. INDIA , Tel : + 91 80 2352 2136/74

www.tauruspowertronics.com